

# D11003

#### **GENERAL**

Series: Space
Division: Design

Mounting Type: Suspension

Mounting Location: Ceiling

Subcategory: Pendant

#### PHYSICAL

Shape: Square

Length (mm): 600

Length (in): 23 ½

Width (mm): 600

Width (in): 23 ½

Height (mn): 1600

Height (in): 63

Light Distribution: Direct

Weight (kg): 10.6

Weight (lbs): 23.5

Diffuser: Satin Glass

Fixture Finish: ALU

Fixture Material: Aluminum

ELECTRICAL

Number of Lamps: 1 + 1

Lamp Type: LED Retrofit / Halogen

Bulb Included: Bulb Not Included

Total Output Wattage (W): 26 / 185

Max. Wattage Per Lamp (W): 6 / 35 + 20 / 150

Lamp Base: G9


Input Voltage (V): 120

#### LED

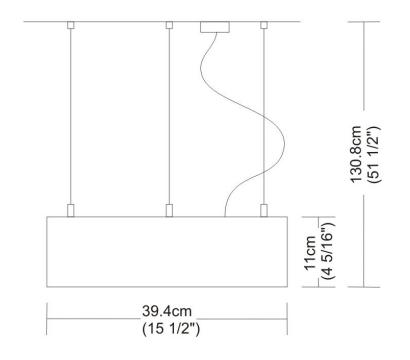
OPTICAL

# RATINGS AND CERTIFICATIONS

Certified By: CSA Certified to UL and CSA Standards











### D91122

#### GENERAL

Series: Space Brand: Milan Division: Design Mounting Type: Suspension Mounting Location: Ceiling

Subcategory: Pendant **PHYSICAL** Shape: Abstract Width (mm): 108 Width (in):  $4\frac{1}{4}$ Height (mm): 730 Height (in): 28 Weight (kg): 1.4 Weight (lbs): 3 Fixture Finish: Metallic Gray Fixture Material: Aluminum

#### **ELECTRICAL**


Number of Lamps: 3 Lamp Type: LED Retrofit Lamp Shape: T4 Bulb Included: Bulb Not Included Total Output Wattage (W): 9 Max. Wattage Per Lamp (W): 3 Lamp Base: G9 Input Voltage (V): 120

#### LED

# OPTICAL

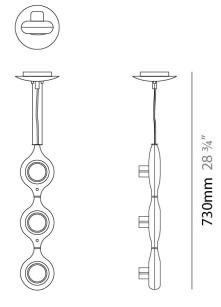
# **RATINGS AND CERTIFICATIONS**

Certified By: CSA Certified to UL and CSA Standards





108mm 4 1/4"







### D91123

#### GENERAL

Series: Space
Brand: Milan
Division: Design
Mounting Type: Suspension
Mounting Location: Ceiling
Subcategory: Pendant
PHYSICAL

# Shape: Abstract

Length (mm): 866

Length (in): 34 ½

Width (mm): 108

Width (in): 4½

Height (mn): 1570

Height (in): 62

Weight (kg): 2.3

Weight (lbs): 5

Fixture Finish: Metallic Gray

Fixture Material: Aluminum

ELECTRICAL

Number of Lamps: 4

Lamp Type: LED Retrofit

Lamp Shape: MR16

Bulb Included: Bulb Not Included

Total Output Wattage (W): 12

Max. Wattage Per Lamp (W): 3

Lamp Base: GU10

Input Voltage (V): 120


#### LED

OPTICAL

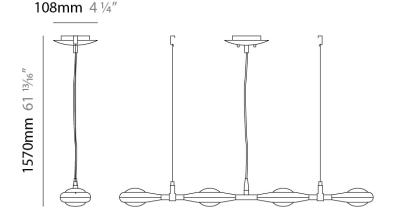
# RATINGS AND CERTIFICATIONS

Certified By: CSA Certified to UL and CSA Standards

IP rating: IP20







866mm 34 1/8"





# D91124

#### GENERAL

Series: Space
Brand: Milan
Division: Design
Mounting Type: Suspension
Mounting Location: Ceiling
Subcategory: Pendant

#### **PHYSICAL**

Shape: Abstract

Length (mm): 866

Length (in): 34 ½

Width (mm): 108

Width (in): 4½

Height (mm): 1570

Height (in): 62

Weight (kg): 2.3

Weight (lbs): 5

Fixture Finish: Metallic Gray

Fixture Material: Aluminum

#### **ELECTRICAL**


Number of Lamps: 4
Lamp Type: LED Retrofit
Lamp Shape: T4
Bulb Included: Bulb Not Included
Total Output Wattage (W): 12
Max. Wattage Per Lamp (W): 3
Lamp Base: G9
Input Voltage (V): 120

#### LED

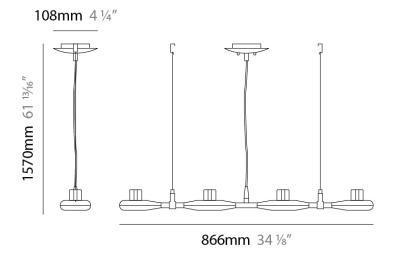
OPTICAL

# RATINGS AND CERTIFICATIONS

Certified By: CSA Certified to UL and CSA Standards











### **SPACE SURFACE**

# D93050

#### GENERAL

Series: Space Brand: Milan Division: Design

Mounting Type: Surface Mounting Location: Wall Subcategory: Up/Down Light **PHYSICAL** Shape: Oblong Diameter (mm): 108 Diameter (in):  $4\frac{1}{4}$ Height (mm): 70 Height (in): 2 3/4 Extension (mm): 159 Extension (in): 6 1/4 Light Distribution: Direct / Indirect Weight (kg): 1.4 Weight (lbs): 3 Diffuser: Glass sold Separately Fixture Finish: Metallic Gray Fixture Material: Glass / Aluminum **ELECTRICAL** Number of Lamps: 1


Lamp Type: LED Retrofit Lamp Shape: T4 Bulb Included: Bulb Not Included Total Output Wattage (W): 3 Max. Wattage Per Lamp (W): 3 Lamp Base: G9 Input Voltage (V): 120

#### LED

#### OPTICAL


#### RATINGS AND CERTIFICATIONS

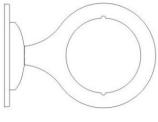
Certified By: CSA Certified to UL and CSA Standards











159mm 6 1/4"





## **SPACE SURFACE**

# D93051

#### GENERAL

Series: Space Brand: Milan Division: Design Mounting Type: Surface

Mounting Location: Wall Subcategory: Up/Down Light **PHYSICAL** Shape: Oblong Diameter (mm): 108 Diameter (in):  $4\frac{1}{4}$ Height (mm): 178 Height (in): 7 Extension (mm): 178 Extension (in): 7 Light Distribution: Direct / Indirect Weight (kg): 1.4 Weight (lbs): 3 Diffuser: Glass - Sold Separately Fixture Finish: Metallic Gray Fixture Material: Glass / Aluminum **ELECTRICAL** Number of Lamps: 1 Lamp Type: LED Retrofit Lamp Shape: T4

Bulb Included: Bulb Not Included Total Output Wattage (W): 3 Max. Wattage Per Lamp (W): 3 Lamp Base: G9 Input Voltage (V): 120

#### LED

# OPTICAL

## Certified By: CSA Certified to UL and CSA Standards

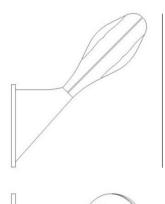
IP rating: IP20

**RATINGS AND CERTIFICATIONS** 

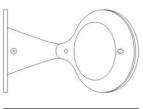
PROJECT TYPE NOTES QUANTITY DATE







98mm 7 <sup>13</sup>/<sub>16</sub>"



178mm 7"



# **ZANEEN**®

### **SPACE SURFACE**

### D93052

#### GENERAL

Series: Space Brand: Milan Division: Design

Mounting Type: Surface Mounting Location: Wall Subcategory: Downlight **PHYSICAL** Shape: Oblong Diameter (mm): 108 Diameter (in):  $4\frac{1}{4}$ Height (mm): 178 Height (in): 7 Extension (mm): 178 Extension (in): 7 Light Distribution: Direct Weight (kg): 1.4 Weight (lbs): 3 Diffuser: Glass - Sold Separately Fixture Finish: Metallic Gray Fixture Material: Glass / Aluminum **ELECTRICAL** Number of Lamps: 1 Lamp Type: LED Retrofit


Lamp Shape: MR20 Bulb Included: Bulb Not Included Total Output Wattage (W): 8 Max. Wattage Per Lamp (W): 8 Lamp Base: GU10 Input Voltage (V): 120

# LED

# OPTICAL

# **RATINGS AND CERTIFICATIONS**

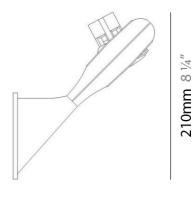
Certified By: CSA Certified to UL and CSA Standards

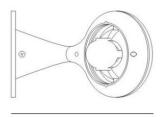












178mm 7"





## **SPACE RECESSED**

# D96001

#### GENERAL

Series: Space Brand: Milan Division: Design Mounting Type: Recessed Mounting Location: Ceiling

Subcategory: Downlight **PHYSICAL** Shape: Rectangle Length (mm): 445 Length (in): 17  $\frac{1}{2}$ Width (mm): 150 Width (in): 6 Height (mm): 89 Height (in):  $3\frac{1}{2}$ Light Distribution: Direct Weight (kg): 3.2 Weight (lbs): 7 Diffuser: Glass - Sold Separately Fixture Finish: Metallic Gray Fixture Material: Metal

**ELECTRICAL** Number of Lamps: 2 Lamp Type: LED Retrofit Lamp Shape: MR16 Bulb Included: Bulb Not Included Total Output Wattage (W): 10 Max. Wattage Per Lamp (W): 5 Lamp Base: GU10

#### LED

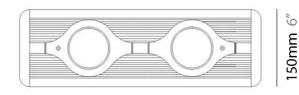
#### OPTICAL

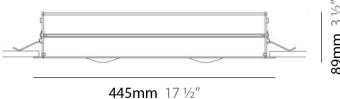
#### **RATINGS AND CERTIFICATIONS**

Certified By: CSA Certified to UL and CSA Standards















### **SPACE RECESSED**

# GENERAL

**D96006** 

Serie	٠.	Snace
Serie.	э.	Space

Brand: Milan Division: Design

Mounting Type: Recessed

Mounting Location: Ceiling

Subcategory: Downlight

#### **PHYSICAL**

Shape: Square Length (mm): 387

Length (in): 15  $\frac{1}{4}$ 

Width (mm): 387

Width (in): 15 1/4

Height (mm): 89

Height (in):  $3\frac{1}{2}$ 

Light Distribution: Direct

Weight (kg): 3.2 Weight (lbs): 7

Diffuser: Glass - Sold Separately

Fixture Finish: Metallic Gray

Fixture Material: Metal

#### **ELECTRICAL**

Number of Lamps: 4

Lamp Type: LED Retrofit

Lamp Shape: MR16

Bulb Included: Bulb Not Included

Total Output Wattage (W): 20

Max. Wattage Per Lamp (W): 5

Lamp Base: GU10

Housing: Non - IC rated remodel housing is for use in non - insulated

areas or where insulation is at least 3

Input Voltage (V): 120

# LED


OPTICAL

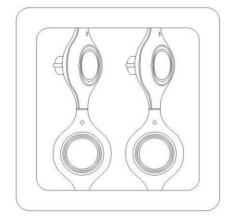
# **RATINGS AND CERTIFICATIONS**

Certified By: CSA Certified to UL and CSA Standards

IP rating: IP20

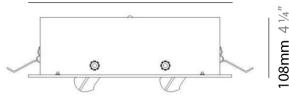






387mm 15 1/4"

387mm 15 1/4"









## **SPACE RECESSED**

# **D96008**

#### GENERAL

Series: Space Brand: Milan Division: Design Mounting Type: Recessed Mounting Location: Ceiling Subcategory: Downlight

**PHYSICAL** Shape: Rectangle Length (mm): '1208 Length (in): 47 % 16 Width (mm): '150 Width (in): 5 1/8 Height (mm): '92 Height (in):  $3\frac{5}{8}$ Light Distribution: Direct Weight (kg): 2.7 Weight (lbs): 6 Diffuser: Glass - Sold Separately Fixture Material: Metal


**ELECTRICAL** Number of Lamps: 2 Lamp Type: LED Retrofit / CFL Bulb Included: Bulb Not Included Total Output Wattage (W): 46 / 78 Max. Wattage Per Lamp (W): 23 / 39 Lamp Base: G5 Input Voltage (V): 120

# LED

#### **OPTICAL**

#### **RATINGS AND CERTIFICATIONS**

Certified By: CSA Certified to UL and CSA Standards IP rating: IP44







# **LEGEND**

<u></u>	floor-mounted	¥	pivotable	*	special LED (upon request) RGB, RGBW, tunable, gold+, meat+, art+, fashion+
7	wall and ceiling: recessed and surface mounted	J	rotating	0	warm dim / natural dimming LED
$\uparrow$	ceiling-mounted and wall-mounted	æ	illuminate tilted	0	rechargeable battery powered
$\rightarrow$	wall-mounted	T	color of suspension cable	- MAR	fixture with natural vivid LED (upon request)
Y	omni-directional light distribution	<b>↓</b>	length of suspension cable	CRI	color rendering index
	direct light distribution		reflector degree selection	(K)	color temperature
X	direct/indirect light distribution	S	super spot	(M)	lumen (luminous flux)
Y	indirect light distribution	*	lens	₩	efficacy (lumens per watt)
	asymmetric light distribution	8	lens pack	UGR	Unified Glare Rating (UGR) range from 5-40
	aura light distribution	0	shine ring	*	marine grade (AISI 316 stainless steel)
R	round wall or ceiling cut-out	0	integrated shine ring with diffuser	3	walk on
$\Box$	square wall or ceiling cut-out		free individual colors 01-29	<b>②</b>	drive on
4	the supplied jig specifies the cutout dimensions	Ċ	individual colors: 00 (free of charge), 01-25 (extra charge)	DSC	Dark Sky Compliance
<b>d</b> *.*	minimum distance (meters) lamp - object	•	luminaire part to be colored (F1)	Ġ	Americans with Disabilities Act (less than 4" off the wall located between 27"-84" from floor)
$\hat{\pm}$	recessed depth		luminaire part to be colored (F2)		lamp protected against explosion
<u></u>	ceiling thickness in mm		luminaire part to be colored (F3)		blown glass using traditional methods by master glass blower
1	ceiling thickness selection		luminaire part to be colored (F4)	<b>(</b> ∅)	acoustic material
	dimmable DP (phase), DV (0-10V), DD (dali), DS (step-dim)		luminaire part to be colored (F5)		protection class I, protection insulation
	included or excluded LED driver/transformer/ control gear		color of 3-circuit adaptor		protection class II, protection insulation
४	separately switchable	$\odot$	indirect diffuser		ETL Certified to UL and CSA Standards
<b>9</b>	sensor	0	direct diffuser	շ <b>⊕</b> ա	UL Certified to UL and CSA Standards
	remote control	$\oplus$	ball-proof (upon request)	<b>(1)</b>	CSA Certified to UL and CSA Standards
9	available upon request	0	accessory	<b>②</b>	Certified for North American Standards

# **IP RATING**

IP20	protected against ingress of solid bodies greater than 12.5mm (finger)
IP33	protected against ingress of solid bodies greater than 2.5mm protected against sprays of water up to 60 degrees from the vertical (rain)
IP40	protected against ingress of solid bodies greater than 1mm (wire) no protection against the ingress of moisture
IP43	protected against ingress of solid bodies greater than 1mm (wire) protected against sprays of water up to 60 degrees from the vertical (rain)
IP44	protected against ingress of solid bodies greater than 1mm (wire) protected against water splashed from all directions
IP54	protected against limited ingress of dust (wet rooms/covered outdoor areas) protected against water splashed from all directions
IP65	protected against ingress of dust protected against jets of water
IP66	protected against ingress of dust protected against powerful jets of water or heavy seas
IP67	protected against ingress of dust protected against immersion of water between 15cm - 1m for 30 minutes
IP68	protected against ingress of dust protected against immersion of water under pressure for long periods

# **IK RATING**

IK01	protected against 0.14 joules impact (equivalent to 0.25kg mass dropped from 56mm above the surface)
IK02	protected against 0.2 joules impact (equivalent to 0.25kg mass dropped from 80mm above the surface)
IK03	protected against 0.35 joules impact (equivalent to 0.25kg mass dropped from 140mm above the surface)
IK04	protected against 0.5 joules impact (equivalent to 0.25kg mass dropped from 200mm above the surface)
IK05	protected against 0.7 joules impact (equivalent to 0.25kg mass dropped from 280mm above the surface)
1K06	protected against 1 joules impact (equivalent to 0.25kg mass dropped from 400mm abov the surface)
IK07	protected against 2 joules impact (equivalent to 0.5kg mass dropped from 400mm above the surface)
IK08	protected against 5 joules impact (equivalent to 1.7kg mass dropped from 300mm above the surface)
IK09	protected against 10 joules impact (equivalent to 5.0kg mass dropped from 200mm abov the surface)
IK10	protected against 20 joules impact (equivalent to 5.0kg mass dropped from 400mm abov the surface)